
Your SwimLife[™] MLIFE MSPAS That ifa SWIMLIFE SWIMSPAS

This Is The Life

www.swimlifeswimspas.com





Your style Your swim spa

SwimLife Swim spas have collaborated with Triathelete SHEILA TRELEAVEN enabling her to train at home for the world triathlon championships in her Swim Expert Swim spa.

A SwimLife swim spa can help you get in shape or stay fit in the comfort of your own home. Designed to offer the ultimate benefits of a swim spa, you will never have to turn, touch the walls or push yourself forward in a SwimLife swim spa. The large swim area offers you optimal swimming conditions, while the non-slip base is also perfect for aquatic fitness.

SWIMLIFE OFFERS THREE COLLECTIONS each designed for a different customer, so we're sure you'll find one right for you.

SWIMFUN a compact and versatile swim spa and a great place to play

SWIMFIT ideal for families, or anyone looking for a swim spa to teach children how to swim

SWIMEXPERT for anyone looking for top swimming performance and swim training, thanks to an adjustable current.

SWIMLIFE SWIM SPAS ARE:

- Easy to install
- Require minimal maintenance
- Can be used all year long







SwimFit Swim Spa Fit for Life's Experiences

The ideal universal aquatic gym

A generous streamlined swim tank and a flat ergonomically designed anti-slip floor allows for a variety of fitness exercises. Creating the ideal training environment with a fully adjustable current, you can easily control your workout intensity. Additionally, this swim spa is a safe and easy environment to teach your children how to swim.

1. SwimBoost Pump Design

- One 5hp SwimBoost pump in North America. One 4hp SwimBoost pump in Europe
- Producing up to 360 US Gal./1,362 Liters per minute
- One 3hp buoyancy pump

ISIN 14

2. AquaFlex Jet Technology

- Two AquaFlex swim jets, plus buoyancy jet
- Oval design flattens the water for a smoother swim

3. AquaChannel Shell Design

- No reflective wave
- Keeps swimmer in swim lane
- Largest unobstructed swim tank
- Stabilization hip jets

4. Variable Current

- JetFlex swim system
- 3.5 mph / 5 kph
- Adjustable speed



SwimExpert Swim Spa Bringing Your Swim to Life

Experience an extraordinary swim

Designed to bring your swim to life with proven technology, imagine never having to turn, touch or push off from any wall. The swim current is as natural as nature itself and provides you the ability to focus on your stroke and enjoy the fluidity of the swim current adjusted to your personal swim level.

1. SwimBoost Pump Design

- Two 5hp SwimBoost pumps in North America Two 4hp SwimBoost pumps in Europe
- Producing up to 720 US Gal./2,725 Litres per minute
- One 3hp buoyancy pump

2. AquaCurrent[®] Jet Technology

- Two patented AquaCurrent[®] swim jets, plus Buoyancy jet
- AquaBlades shred the vortex created by the pump
- Wider, deeper and smoother current than any other system on the market
- Backlit AquaCurrent[®] swim jets and Buoyancy jet to light the swim current

3. WaveRider Current Control

- 0 6.2 mph / 0 10 kph
- Allows the user to vary the flow at the touch of a button
- Adjustable to the level of the swimmer from novice to triathlete
- WaveRider is standard on all SwimExperts

4. SwimChannel Shell Design

- No reflective wave
- Keeps swimmer in swim lane
- Largest unobstructed swim tank
- Stabilization hip jets

5. FORM[®] Swim Goggles*

- Fitness Coach that swims with you
- Optical display showing time, distance and pace
- Real time metrics
- Measure, track & customize your workouts on the accompanying app Standard with the SwimExpert Models.

3

Enjoy Life

SwimLife[™] is determined to improve the lives of our customers through leading edge technology and offering a different approach to owning a SwimLife Swim Spa. We want to be seen as the brand spear heading innovations in swim spa technology.

Our hydraulically-balanced plumbing ensures the correct water pressure is always there for you in the hydrotherapy jets. This offers the user fingertip control of the swim current from inside the swim area.

SwimLife is in the swim spa business for life and the only way to ensure success is to innovate, design, and produce the highest-quality swim spas possible.



INCLUDED IN THE AQUASTRENGTH FITNESS KIT:

AQUATIC TRAINING BELLS: Used specifically to target upper body, the bells are used individually to build strength and muscle tone, or together to improve stability and coordination.

AQUATIC BARBELL: A unique and fun-to-use piece of equipment, the barbell helps to improve stability, balance, and coordination.

AQUATIC TRAINING FINS: Designed for lower body strength, these comfortable fins provide resistance in all directions.















Water Workouts by SwimLife Featuring the AquaStrength Fitness Kit

With an overall focus on cardio and strength, these workouts use the principles of drag resistance to create the most efficient workout possible. Whether you're looking for performance, or a slow return to fitness, drag resistance uses the positioning of the AquaStrength fitness tools provided to create a custom workout experience.

Working out in your own swim spa has a lot of benefits:

1. Home Gym work out in the convenience of your own home

- 2. Low impact EASY ON YOUR BODY
- 3. Built In Treadmill Technology
- 4. AquaStrength Drag Resistance Training Program GET STRONGER, FASTER

5. Free Training Videos

GET THE MOST OUT OF YOUR SWIM SPA AND YOURSELF

AquaStrength Drag Resistance Program THESE PROGRAMS WERE DEVELOPED TO BE ACCESSIBLE FOR ALL FITNESS LEVELS

ACTIVE AGING WORKOUT (BEGINNER)

Move to support your cardiovascular health! This session provides the opportunity to tone muscles in a gentle and low impact environment. With a goal of staying in the aerobic zone, this 30-minute workout will improve mobility and balance by focusing on the barbell and utilizing a series of unilateral movements.

EVERY BODY WORKOUT (INTERMEDIATE)

Keep moving and enjoying the water! Challenge yourself or go with the flow in this 30-minute functional workout. With a primary focus on core strength, with some added attention to lower body, this workout it suitable for all levels. Use drag resistance to build strength and get your heart pumping.

WEEKEND WARRIOR WORKOUT (ADVANCED)

The ultimate challenge! This session will leave you breathless and feeling strong through a total body workout that tests coordination, strength and endurance. Using a variety of push and pull movements to build strength, intensity is increased through the addition of plyometric movements, fast feet, and very few breaks.

MASSAGE The SwimLife Swim Spa Massage

There are 3 areas that make up a great massage: the jets, thejet placement and the seating. The combination of these three aspects set the industry standard for hydrotherapy in a swim spa.

1. Hydraulically-Balanced Massage E-CLASS JETTING

- Exclusive e-class jets use a hydraulically-balanced mixture of air and water
- Designed to give a balance between a deep and soft tissue massage


Jet Patterns are Ergonomically Placed

JET PLACEMENT

- Designed to work different muscle groups
- Arranged in a pattern to give superior hydrotherapy benefits

3. Ergonomically-Designed Seating COMFORT WITH YOU IN MIND

- Multi-level seating for people of different heights
- Recessed jetting







FILTRATION The Clean and Clear Micro-Filtration Water Management System

Experience the clean, clear micro-filtration system of SwimLifeTM With its unique dual-filtration technology you can be assured that our swim spas will provide you with a clean and safe aquatic experience.

1. Dual Filtration

- Located on either side of the swim spa
- The flow directs debris and oils towards the side of the swim spa for removal by the dual skimmers
- Increases flow rate of water to the pumps

2. Dual Skimmers

- No need for skim net
- Pulls any debris off the surface water of the swim spa
- Less time cleaning
- More time swimming

3. Dual Strainer Racks

- Traps large debris before it gets to the pump
- Protects & increases the life of your micro-filter
- Less time cleaning the filter

4.100 Square Feet of Filtration

- 2 x 50 square foot filters
- Easy access
- Out of contact and sight

5. ClearStream^{*} Mineral Based System

A) Natural

 Minerals are commonly found in drinking water and provide several health benefits

B) Convenient

 Once the ClearStream system is turned on, there is no regular maintenance or service required

C) Unique

- Copper: A natural algaecide.
- Silver: A natural sanitizer.
- Zinc: A natural water softener

D) Oxidize


• Ozone System oxidizes the swim spa water

* ClearStream System and Ozone System are optional.



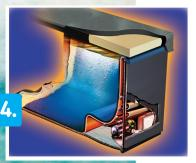



ENERGY EFFICIENCY Thermalmax[™] Heat Management System A SwimLife Swim Spa is Designed for Year Round Enjoyment











Life does not end when the snow falls. The engineering that goes into our SwimLife[™] Swim Spa ensures 365 days of fun and fitness. You might feel inclined to spend the winter hibernating. But one doesn't invest in a great quality swim spa just to have it closed all winter, right? In fact, winter is probably the ideal season to enjoy your swim spa. Immerse yourself in the benefits of an all-season swimming pool, hot tub and exercise pool all-in-one, right in your own backyard.

1. Northern Heat Sync Blanket MADE FOR THE HARSHEST CLIMATES

- Reflects the waste heat of the pumps back into the swim spa
- Increases insulation value
- Decreases the need for the swim spa heater

2. High Temperature Thermal Shield Insulation*

WRAPS THE SWIM TANK

- Foam covers shell and plumbing of the swim spa
- Helps the swim tank retain heat
- Great R-value

3. StormShield Hardcover CREATE YOUR ALL-WEATHER SWIM SPA

- Safety locks on all sides
- Locks heat in keeps cold out
- Heavy-duty tapered safety locking cover

4. Heat Retention System USING THERMALMAX TECHNOLOGY

- Creates a convection oven in the cabinet
- Utilizes the waste heat that the motors create
- Black plumbing (pipes) absorb the heat created by the swim spa motors
- Insulated floor

5. Thermalmax Vents TELESCOPIC VENT CONTROLS

- Lock the heat in during fall and winter
- Let the motors breathe in the spring and summer to prevent overheating
- Maximize energy efficiency for any season

Choosing a SwimLife Swim Spa

The first thing to consider is the swim system. Make sure the system you choose has enough power to deliver the results you want.

Consider its use. Are you an everyday athlete, a triathlete, or getting a swim spa for casual family fun? If you are a serious swimmer, then look for a swim jet system that provides a smooth turbulencefree swim current and provides a flow rate that is able to produce a current you are comfortable swimming in.

If you want the ability to alter the resistance to allow you to customize your swim, then you should consider the SwimExpert swim spa models. Whichever swim spa you and your family selects will become a new way of life.

SWIMFUN at a Glance










SWIMFIT at a Glance



MODEL SWIMSTREAM 14




MODEL AQUASTREAM 17



SWIMEXPERT at a Glance



MODEL SWIMSTREAM 14



MODEL AQUASTREAM 17




MODEL DUALSTREAM 19



SWIMFUN MODEL PLAYSTREAM 12



SWIMFIT MODEL SWIMSTREAM 14



Shell Dimension: 174" x 93" 441.96 cm x 236.22 cm

Height: 52.75" 133.99 cm

Volume: 1,900 US Gal. / 7,220 L

Weight Full: 18,445 lbs / 8,369 kg

Weight Empty: 2,532 lbs / 1,149 kg

Hydrotherapy Seating: 2 person

	AMBIENT OUTDOOR TEMPERATURE:	N. AMERICAN MONTHLY COST:	EUROPEAN MONTHLY COST
y	LOW: 45° F / 7° C	\$97.85 USD	€ 142.99
	HIGH: 75° F / 24° C	\$44.17 USD	€ 64.55

Specific Pump Power: N. American 9.70 W/GPM - European 43.38 W/(m³/h

SWIMEXPERT MODEL SWIMSTREAM 14



Shell Dimension: 174" x 93" 441.96 cm x 236.22 cm

Height: 52.75" 133.99 cm

Volume: 1,900 US Gal. / 7,220 L


Weight Full: 18,445 lbs / 8,369 kg

Weight Empty: 2,532 lbs / 1,149 kg

Hydrotherapy Seating: 2 person

HYDRO			
14ft. SWIMEXPERT SWIMSPA	AMBIENT OUTDOOR TEMPERATURE:	N. AMERICAN MONTHLY COST:	EUROPEAN MONTHLY COST:
	LOW: 45° F / 7° C	\$97.85 USD	€ 142.99
of California.	HIGH: 75° F / 24° C	\$44.17 USD	€ 64.55
Specific Pump Power: N. American 9.32 W/GPM - European 42.78 W/(m³/h)			

SWIMFIT Model Aquastream 17



Shell Dimension: 210" x 93" 533.40 cm x 236.22 cm

Height: 52.75″ 133.99 cm

Volume: 2,400 US Gal. / 9,120 L

Weight Full: 22,990 lbs / 10,431 kg


Weight Empty: 2,890 lbs / 1,311 kg

Hydrotherapy Seating: 2 person

HYDROGUIDE	1

MSPA	AMBIENT OUTDOOR TEMPERATURE:	N. AMERICAN MONTHLY COST:	EUROPEAN MONTHLY COST:	
ceeds the energy d by the state	LOW: 45° F / 7° C	\$129.38 USD	€ 189.07	
	HIGH: 75° F / 24° C	\$58.43 USD	€ 85.38	
Specific Pump Power: N American 9 70 W/GDM - European 43 38 W//(m ³ /h)				

SWIMEXPERT MODEL AQUASTREAM 17



Shell Dimension: 210" x 93" 533.40 cm x 236.22 cm

Height: 52.75" 133.99 cm

Volume: 2,400 US Gal. / 9,120 L

Weight Full: 22,990 lbs / 10,431 kg

Weight Empty: 2,890 lbs / 1,311 kg

Hydrotherapy Seating: 2 person

	AMBIENT OUTDOOR TEMPERATURE:	N. AMERICAN MONTHLY COST:	EUROPEAN MONTHLY COST:
eds the energy by the state	LOW: 45° F / 7° C	\$129.38 USD	€ 189.07
	HIGH: 75° F / 24° C	\$58.43 USD	€ 85.38
Specific Pump Power: N. American 9.32 W/GPM - European 42.78 W/(m³/h)			

SWIMFIT Model Dualstream 19



Shell Dimension: 226" x 93" 574.04 cm x 236.22 cm

Height: 52.75" 133.99 cm

Volume: 2076 US Gal. / 7,857 L

Weight Full: 21,317 lbs / 9,672 kg

Weight Empty: 4,000 lbs / 1,815 kg

Hydrotherapy Seating: 5 person



Specific Pump Power: N. American 9.70 W/GPM - European 43.38 W/(m³/h)				
	HIGH: 75° F / 24° C	\$45.25 USD	€ 66.13	
This swim spa meets or exceeds the energy efficency standards defined by the state	LOW: 45° F / 7° C	\$100.22 USD	€ 146.46	
19ft. SWIMFIT SWIMSPA	AMBIENT OUTDOOR TEMPERATURE:	MONTHLY COST:	MONTHLY COST:	
\sim	AMBIENT OUTDOOR	N. AMERICAN	EUROPEAN	

SWIMEXPERT MODEL DUALSTREAM 19



Shell Dimension: 226" x 93" 574.04 cm x 236.22 cm

Height: 52.75″ 133.99 cm

Volume: 2,076 US Gal. / 7,857 L

Weight Full: 21,317 lbs / 9,672 kg

Weight Empty: 4,000 lbs / 1,815 kg

Hydrotherapy Seating: 5 person



Specific Pump Power: N. American 9.32 W/GPM - European 42.78 W/(m³/h)			
alifornia.	HIGH: 75° F / 24° C	\$45.25 USD	€ 66.13
swim spa meets or exceeds the energy ency standards defined by the state	LOW: 45° F / 7° C	\$100.22 USD	€ 146.46
t. SWIMEXPERT SWIMSPA	AMBIENT OUTDOOR TEMPERATURE: N. AMERICAN MONTHLY COST	MONTHLY COST:	
	AMRIENT OUTDOOR		ELIDODEAN

The Life of the Party



-

Personalize Your SwimLife Swim Spa

1. Shell Options*

Choose from Alpine Mist, Silver Marble and Pure White acrylic finishes.

2. Everlast Cabinet Options*

Choose from Midnight or Driftwood Everlast Cabinet finishes. Above-Ground Installations Never Looked So Good

Whether it is a stand alone swim spa or one built into a deck, the SwimLife[™] Swim Spa is a perfect addition to any backyard.

3. Cover Options

A. Floating Summer Cover Keeping your swim spa warm and ready for spontaneous usage while conserving energy and staying secure to prevent unwanted debris from entering your swim spa. This should be used as an addition to a hard cover.

4. SwimSync App**

A smartphone app that is designed as wireless swim spa control that allows you to pick the water care settings to suit your schedule. You can adjust filtration, your temperature settings and create ideal experiences in your swim spa from anywhere in the world.

 $\ast\ast$ May not be exactly as shown & smartphone not included.

5. Ez Ultra Pure Ozonator

When mixed with water, ozone is a highly-effective oxidizer that assists in removing unwanted contaminants from the swim spa water.

6. Galaxy Lighting Upgrade

This upgrade to LED lights offers strategically-placed lighting that illuminates all of the top-mounted controlvalves. They are brilliantly colored and sequenced through a range of colors when turned on or can be locked onto one preferred color. These lights are also complemented by LED lights that illuminate the waterfall jet(s) discreetly from behind.

B. Insulating Safety Hardcover

This hardcover option is made from durable marine grade vinyl. When installed in the closed position, it completely seals the top of the swim spa for improved energy efficiency.

7. Aquatic Rowing Kit

Is a combination of stainless steel oars and resistance bands that attach to swivel anchors allowing you to do the full rowing motion.

8. 48" Wall-Mounted Exercise Bar[†]

This can be mounted within the interior of the swim spa and is intended to act as a stabilizing bar for stretching and various other activities. Alternately, the wall mounted exercise bar can be installed on nearby walls for safety purposes as well.

9. Auxiliary Heater Bypass Loop

When your installation calls for an auxiliary heater, our swim spas can be built with special plumbing that will easily and reliably allow for the addition of a heater. (Includes all of the required plumbing and a check valve for performance and safety).


C. Rollaway Spa Cover

This next generation one-piece spa cover creates a complete seal at the top of the swim spa. This locks in the heat, lowering energy consumption and cost. The Rollaway Spa Cover design enables you to roll the cover off in less than 60 seconds, providing immediate access to the swim spa for swimming, aqua fitness and hydrotherapy.



10. Solid State Frame

Perfect for any in-ground or indoor installation. The solid state frame provides a sturdy framework for any customer to attach the decking or stone work to finish the project.



The Clear Choice

ClearStream^{*} is the World's Only Mineral-Based Water Purification System that Uses Nature's Way of Purifying Water

Making life more simple with the most-efficient water purification system in the world

1. Natural

- ClearStream significantly reduces the need for chlorine or bromine
- Minerals are commonly found in drinking water and provide several health benefits
- Minerals are always active
- Fewer water changes
- Less pH balancing
- 2. Convenient
- Once the ClearStream system is turned on, there is no regular maintenance or service required
- Every ClearSteam system is electronically calibrated at the factory so the output is set for each specific swim spa model
- Remote keypad for ClearStream system is located on the cabinet

3. Unique

- COPPER: A natural algaecide
- Silver: A natural sanitizer
- Zinc: A natural water softener
- 4. Oxidize
- With every ClearStream System add the optional Ozonator to oxidize the swim spa water

FORM[®] Swim Goggles^{*} The Future Is Here.

The only swim goggles with a smart display that delivers metrics like split times and distance as you swim. The see-through display can be worn over the left or right eye. FORM[®] Swim Goggles have a battery life of 16 hours swim time. Developed in collaboration with top competitive swimmers and coaches, the FORM Smart Swim Goggles are the missing piece in every swim spa swimmer's swim bag.

FORM[®] Follows Function

- FITNESS COACH THAT SWIMS WITH YOU.
- OPTICAL DISPLAY SHOWING TIME, DISTANCE AND PACE.
- REAL TIME METRICS.
- MEASURES, TRACKS AND CUSTOMIZE YOUR WORKOUTS ON THE APP

Now you can truly understand and take control of your swimming.



ClearStream System is optional.





Life is What You Make It







150 X 93" X 48.75" / 381 CM X 236.22 CM X 123.83 CM 1,984 LBS / 900 KG 12,277 LBS / 5,570 KG 1,229 US GAL. / 4,670 L 2 SPEED 3 HP (EU) / 2 SPEED 4HP (NA) 2 SPEED 3 HP (EU) / 2 SPEED 4HP (NA) -1X 50 SQ. FT. FILTER 1X LILY PAD SKIMMER OPTIONAL YES

CLEARSTREAM WATER MANAGEMENT SYSTEM

PROGRAMMABLE FILTRATION CYCLES ULTRA PURE OZONE SYSTEM

HYDROTHERAPY SEATING CAPACITY PILLOWS HIGH FLOW CORE STREAM SWIM JETS HIGH FLOW AQUASTREAM SWIM JETS HIGH PERFORMANCE WIDE STREAM JETS

BACK THERAPY JETS LEG THERAPY JETS

ADJUSTABLE THIGH JETS

TOTAL THERAPY JETS WAVE RIDER CONTROL SYSTEM

SWIMFALL WATERFALLS SWIMLIFE WATERFALL LIGHTING CORE STREAM JET LIGHTING UNDERWATER LED SAFETY LIGHTING 24" STEEL BAR (SWIM END)

STAINLESS STEEL HEATER ADDITIONAL HEATER NORTHERN HEAT SYNC BLANKET STORMSHIELD HARD COVER **ROLLAWAY SPA COVER** ROLLAWAY SPA COVER STORAGE BRACKETS HEAT RETENTION SYSTEM THERMALAX VENTS AUXILIARY HEATER BYPASS LOOP THERMAL SHIELD INSULATION PACKAGE UPGRADE

> AQUA FITNESS PACKAGE AQUA ROWING KIT SWIMSYNC APP

> > ACRYLIC COLOUR CABINET COLOUR

SILVER MARBLE

SERIES

DIMENSIONS DRY WEIGHT TOTAL FILLED WEIGHT TOTAL FILLED VOLUME

> PUMP 1 PUMP 2 PUMP 3 FILTRATION SKIMMER

OPTIONAL

9 PERSONS 4 2 NO NO 28 4 NO 32 NO

4 4 1 2 OPTIONAL

1 X 3KW (EU) 1 X 4KW (NA) OPTIONAL YES OPTIONAL OPTIONAL OPTIONAL YES 2 OPTIONAL YES OPTIONAL OPTIONAL OPTIONAL

DRIFTWOOD



MODEL SWIMSTREAM 14





SWIM**EXPERT** SWIM SPA

ONS	174" X 93" X 52.75" / 441.96 CM X 236.22 CM X 133.98 CM	
GHT	2532 LBS / 1149 KG	2532 LBS / 1149 KG
GHT	18,445 LBS / 8369 KG	18,445 LBS / 8369 KG
JME	1900 US GAL. / 7220 L	1900 US GAL. / 7220 L
JIVIL		
/IP 1	2 SPEED 3 HP (EU) / 2 SPEED 3 HP (NA)	2 SPEED 3 HP (EU) / 2 SPEED 3 HP (NA)
/IP 2	1 SPEED 4 HP (EU) / 1 SPEED 5 HP (NA)	1 SPEED 4 HP (EU) / 1 SPEED 5 HP (NA)
/IP 3	-	1 SPEED 4 HP (EU) / 1 SPEED 5 HP (NA)
ION	2X 50 SQ. FT. FILTERS	2X 50 SQ FT. FILTERS
ERS	2X SKIMMERS	2X SKIMMERS
CKS	2X STRAINERS	2X STRAINERS
TEM	OPTIONAL	OPTIONAL
LES	YES	YES
TEM	OPTIONAL	OPTIONAL
	2 PERSONS	2 PERSONS
)WS	2	2
ETS	1	1
ETS	2	NO
ETS	NO	2
ETS	16	16
ETS	4	4
ETS	2	4
ETS	22	24
TEM	NO	YES
LLS	3	3
ING	3	3
ING	1	1
ING	2	2
ADE	OPTIONAL	OPTIONAL
ND)	YES	YES
IDE)	OPTIONAL	OPTIONAL
TER	1 X 3KW (EU) - 1 X 4KW (NA)	1 X 4KW (EU) - 1 X 5.5 (NA)
TER	OPTIONAL	OPTIONAL
KET	YES	YES
VER	OPTIONAL	OPTIONAL
VER	OPTIONAL	OPTIONAL
ETS	OPTIONAL	OPTIONAL
TEM	YES	YES
NTS	2	2
OOP	OPTIONAL	OPTIONAL
AGE	YES	YES
AGE	OPTIONAL	OPTIONAL
ILES	OPTIONAL	YES
i KIT	OPTIONAL	OPTIONAL
APP	OPTIONAL	OPTIONAL

SFRIFS

DIMENSIO DRY WEIG TOTAL FILLED WEIG TOTAL FILLED VOLU

PUM PUM PUM **DUAL FILTRATI** DUAL SKIMME DUAL STRAINER RAC

CLEARSTREAM WATER MANAGEMENT SYST

PROGRAMMABLE FILTRATION CYCL ULTRA PURE OZONE SYST

HYDROTHERAPY SEATING CAPAC PILLO\ HIGH FLOW CORE STREAM SWIM JE HIGH FLOW AQUASTREAM SWIM JE HIGH PERFORMANCE WIDE STREAM JE BACK THERAPY JE LEG THERAPY JE ADJUSTABLE THIGH JE TOTAL THERAPY JE WAVE RIDER CONTROL SYST

> SWIMFALL WATERFAL SWIMLIFE WATERFALL LIGHTI CORE STREAM JET LIGHTI UNDERWATER LED SAFETY LIGHTI GALAXY LIGHTING UPGRA 24" STEEL BAR (SWIM EN 48" STEEL BAR (LEFT HAND SI

STAINLESS STEEL HEAT ADDITIONAL HEAT NORTHERN HEAT SYNC BLANK STORMSHIELD HARD COV ROLLAWAY SPA COV ROLLAWAY SPA COVER STORAGE BRACKE HEAT RETENTION SYSTI THERMALAX VEN AUXILIARY HEATER BYPASS LO THERMAL SHIELD INSULATION PACKA

> AQUA FITNESS PACKA FORM® SMART SWIM GOGGL AQUA ROWING SWIMSYNC A

> > ACRYLIC COLOURS CABINET COLOURS

ALPINE MIST, PURE WHITE, SILVER MARBLE

DRIFTWOOD, MIDNIGHT

ALPINE MIST, PURE WHITE, SILVER MARBLE

DRIFTWOOD, MIDNIGHT

MODEL

AQUASTREAM 17





SWIMEXPERT

	210" X 93" X 52.75" / 533.40 CM X 236.22 CM X 133.98 CM	210" X 93" X 52.75" / 533.40 CM X 236.22 CM X 133.98 Cl
_	2,890 LBS / 1,311 KG	2,890 LBS / 1,311 KG
	22,990 LBS / 10,431 KG	22,990 LBS / 10,431 KG
-	2,400 US GAL. / 9,120 L	2,400 US GAL. / 9,120 L
	2 SPEED 3 HP (EU) / 2 SPEED 3 HP (NA)	2 SPEED 3HP (EU) / 2 SPEED 3HP (NA)
	1 SPEED 4 HP (EU) / 1 SPEED 5 HP (NA)	1 SPEED 4HP (EU) / 1 SPEED 5HP (NA)
	-	1 SPEED 4HP (EU) / 1 SPEED 5HP (NA)
-	2X 50 SQ FT. FILTERS	2X 50 SQ FT. FILTERS
-	2X SKIMMERS	2X SKIMMERS
	2X STRAINERS	2X STRAINERS
	OPTIONAL	OPTIONAL
-	YES	YES
	OPTIONAL	OPTIONAL
	2 PERSONS	2 PERSONS
-	2	2
	1	1
	2	NO
_	NO	2
-	16	16
	4	4
	2	4
	22	24
	NO	YES
-	3	3
-	3	3
-	1	1
-	2	2
	OPTIONAL	OPTIONAL
	YES	YES
	OPTIONAL	OPTIONAL
	1 X 3KW (EU) - 1 X 4KW (NA)	1 X 4KW (EU) - 1 X 5.5 KW (NA)
	OPTIONAL	OPTIONAL
-	YES	YES
-	OPTIONAL	OPTIONAL
-	OPTIONAL	OPTIONAL
-	OPTIONAL	OPTIONAL
-	YES	YES
-	2	2
	OPTIONAL	OPTIONAL
_	YES	YES
	OPTIONAL	OPTIONAL
-	OPTIONAL	YES
-	OPTIONAL	OPTIONAL
-	OPTIONAL	OPTIONAL
-		UL HUNAL
	ALPINE MIST, PURE WHITE, SILVER MARBLE	ALPINE MIST, PURE WHITE, SILVER MARBLE
-		

DRIFTWOOD, MIDNIGHT

SERIES

DIMENSIONS DRY WEIGHT TOTAL FILLED WEIGHT TOTAL FILLED VOLUME

PUMP 1 PUMP 2 PUMP 3 DUAL FILTRATION DUAL SKIMMERS DUAL STRAINER RACKS

CLEARSTREAM WATER MANAGEMENT SYSTE

PROGRAMMABLE FILTRATION CYCLES ULTRA PURE OZONE SYSTEM

HYDROTHERAPY SEATING CAPACITY PILLOWS HIGH FLOW CORE STREAM SWIM JETS HIGH FLOW AQUASTREAM SWIM JETS BACK THERAPY JETS LEG THERAPY JETS ADJUSTABLE THIGH JETS TOTAL THERAPY JETS WAVE RIDER CONTROL SYSTEM

> SWIMFALL WATERFALL SWIMLIFE WATERFALL LIGHTIN CORE STREAM JET LIGHTIN UNDERWATER LED SAFETY LIGHTIN GALAXY LIGHTING UPGRAD 24" STEEL BAR (SWIM ENI 48" STEEL BAR (LEFT HAND SID

STAINLESS STEEL HEATE ADDITIONAL HEATE NORTHERN HEAT SYNC BLANKE STORMSHIELD HARD COVE ROLLAWAY SPA COVER STORAGE BRACKET HEAT RETENTION SYSTEM THERMALAX VENT AUXILIARY HEATER BYPASS LOO THERMAL SHIELD INSULATION PACKAG

> AQUA FITNESS PACKAGI FORM® SMART SWIM GOGGLES AQUA ROWING KI SWIMSYNC API

> > ACRYLIC COLOURS

DRIFTWOOD, MIDNIGHT

MODEL

DUALSTREAM 19





SWIMEXPERT

2	'26" X 93" X 52.75" / 574.04 CM X 236.22 CM X 133.98 CM	226" X 93" X 52.75" / 574.04 CM X 236.22 CM X 133.98 CM
4	.,000 LBS / 1,815 KG	4,000 LBS / 1,815 KG
2	1,317 LBS / 9,672 KG	21,317 LBS / 9,672 KG
2	2,076 US GAL. / 7,857 L	2,076 US GAL. / 7,857 L
S	WIM 2 SPEED 3 HP (EU) / SWIM 2 SPEED 3 HP (NA)	SWIM 2 SPEED 3 HP (EU) / SWIM 2 SPEED 3 HP (NA)
S	WIM 1 SPEED 4 HP (EU) / SWIM 1 SPEED 5 HP (NA)	SWIM 1 SPEED 4 HP (EU) / SWIM 1 SPEED 5 HP (NA)
		SWIM 1 SPEED 4 HP (EU) / SWIM 1 SPEED 5 HP (NA)
S	SPA 2 SPEED 3HP (EU) / SPA 2 SPEED 3HP (NA)	SPA 2 SPEED 3 HP (EU) / SPA 2 SPEED 3 HP (EU)
2	X 50 SQ FT. FILTERS / HOT TUB 1X 50 SQ FT	2X 50 SQ FT. FILTERS / HOT TUB 1X 50 SQ FT
2	X SKIMMERS (SWIM SPA), 1X SKIMMER (HOT TUB),	2X SKIMMERS (SWIM SPA), 1X SKIMMER (HOT TUB),
2	X STRAINERS	2X STRAINERS
C	OPTIONAL - ON SWIM SPA SIDE ONLY, NOT AVAILABLE ON HOT TUB SIDE	OPTIONAL - ON SWIM SPA SIDE ONLY, NOT AVAILABLE ON HOT TUB SIDE
Y	ΈS	YES
C	PTIONAL	OPTIONAL
5	PERSONS	5 PERSONS
4		4
1		1
2		NO
	10	2
2	9	29
9		9
2		4
	0 (2 SWIM SPA / 38 HOT TUB)	42 (4 SWIM SPA / 38 HOT TUB)
Ν	10	YES
3	3	3
3	8	3
1		1
3	(2 SWIM SPA / 1 HOT TUB)	3 (2 SWIM SPA / 1 HOT TUB)
C	OPTIONAL	OPTIONAL
	ΈS	YES
C	OPTIONAL	OPTIONAL
	SWIM) 1X 4KW ((SPA) 1X 4KW (NA) SWIM) 1X 3KW (SPA) 1X 3KW (EU)	(SWIM) 1 X 5.5KW - (SPA) 1 X 4KW (NA) (SWIM) 1 X 4 KW - (SPA) 1 X 3KW (EU)
C	PTIONAL	OPTIONAL
	/ES	YES
	OPTIONAL	OPTIONAL
	OPTIONAL	OPTIONAL
	OPTIONAL	OPTIONAL
Y	ΈS	YES
2		2
C	PTIONAL	OPTIONAL
Y	/ES	YES
C	PTIONAL	OPTIONAL
C	PTIONAL	YES
C	PTIONAL	OPTIONAL
C	PTIONAL	OPTIONAL
Α	LPINE MIST, PURE WHITE, SILVER MARBLE	ALPINE MIST, PURE WHITE, SILVER MARBLE
	PRIFTWOOD, MIDNIGHT	DRIFTWOOD, MIDNIGHT 4

SERIES

DIMENSIONS DRY WEIGHT TOTAL FILLED WEIGHT TOTAL FILLED VOLUME

PUMP 1 PUMP 2 PUMP 3 HOT TUB PUMP 1 DUAL FILTRATION DUAL SKIMMERS DUAL STRAINER RACKS

CLEARSTREAM WATER MANAGEMENT SYSTEM

PROGRAMMABLE FILTRATION CYCLES ULTRA PURE OZONE SYSTEM

HYDROTHERAPY SEATING CAPACITY PILLOWS HIGH FLOW CORE STREAM SWIM JETS HIGH FLOW AQUASTREAM SWIM JETS HIGH PERFORMANCE WIDE STREAM JETS BACK THERAPY JETS LEG THERAPY JETS ADJUSTABLE THIGH JETS TOTAL THERAPY JETS WAVE RIDER CONTROL SYSTEM

> SWIMFALL WATERFALLS SWIMLIFE WATERFALL LIGHTING CORE STREAM JET LIGHTING UNDERWATER LED SAFETY LIGHTING GALAXY LIGHTING UPGRADE 24" STEEL BAR (SWIM END) 48" STEEL BAR (LEFT HAND SIDE)

> > STAINLESS STEEL HEATER

ADDITIONAL HEATER NORTHERN HEAT SYNC BLANKET STORMSHIELD HARD COVER ROLLAWAY SPA COVER ROLLAWAY SPA COVER STORAGE BRACKETS HEAT RETENTION SYSTEM THERMALAX VENTS AUXILIARY HEATER BYPASS LOOP THERMAL SHIELD INSULATION PACKAGE

> AQUA FITNESS PACKAGE FORM® SMART SWIM GOGGLES AQUA ROWING KIT SWIMSYNC APP ACRYLIC COLOURS

> > CABINET COLOURS

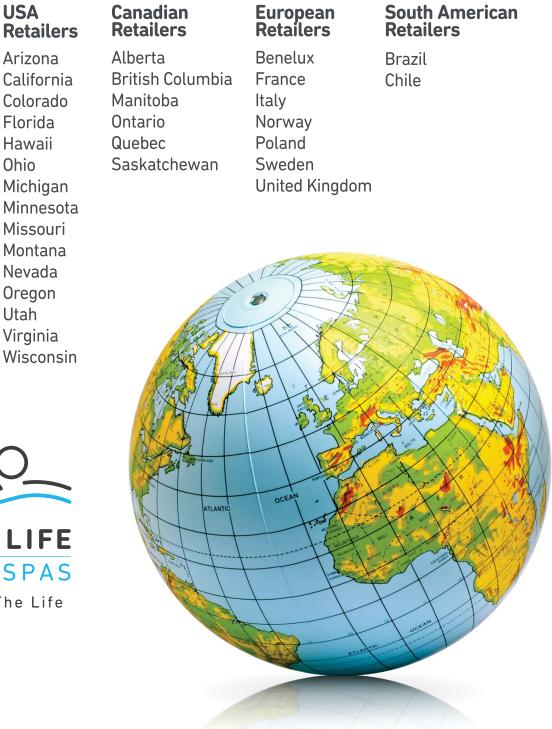
We Bring Life To The World

At SwimLife[™] we are determined to improve the lives of our customers worldwide with the promise of leading-edge technology and by offering a unique approach to owning a swim spa.

We strive to be seen as the brand spearheading innovations in swim spa technology, through advanced technology like our hydraulically-balanced plumbing that ensures the correct water pressure arrives at the hydrotherapy jets. Our WaveRider control offers fingertip control of the swim current from inside the swim area.

SwimLife[™] is in the swim spa business for life. The only way to ensure success is to produce, offer and innovate the highest quality swim spas possible.

SwimLife Retailers Can Be Found Around The World





SWIMSPAS This Is The Life



